### **Product**

• Forefront semi recessed basin - 430mm

**Kohler Code** 98930X-1-0



# **Included Components**

- Centre tap hole
- Bench top cutting template

### **Features**

- Semi recessed installation
- Overflow outlet
- Vitreous china

# **Optional Accessories**

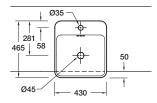
- Tapware
- Generic basin accessories

### **Related Products**

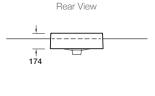
Forefront basins

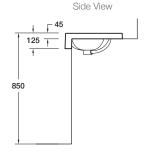
### **Technical Details**

Top View



Weight: 16kg Approx Vol: 6.25L (to overflow)





### Installation Notes:

- Allow a minimum of 50mm from the wall for easy cleaning.
- A hole for the basin needs to be made in the bench top (please refer to cutting template).
- The basin is fixed to the bench top using the appropriate silicone sealant (not supplied).

