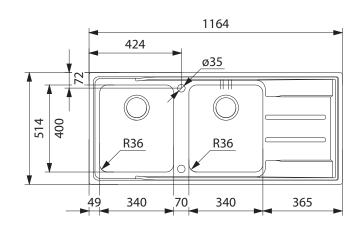
# **ATON**

## ANX221RHD



NOTE: May require purchase of an additional waste kit.




#### **PRODUCT INFORMATION**


Installation	Topmount/Flushmount
Dimensions	1164 x 514mm
Cabinet Base	800mm
Bowl Size	340 x 400 x 190mm/25L (x2)
Bowl Radius	36mm
Cut-Out Size	Topmount: 1155 x 506, cr=20 Flushmount: utlises DXF file
Cut-Out Template	Yes
Waste Outlet	Semi Integrated Waste
Overflow	Yes
Tap Holes	ø35mm
Remote Waste	Yes
Finish	Stainless Steel
Warranty	50 Years
Warranty	50 Years

**NOTE:** Cut-out dimensions are a guide only, please use the actual sink as your template.

#### **ALL-IN ACCESSORIES (AVAILABLE)**



### **ADDITIONAL ACCESSORIES**



#### **FEATURES & BENEFITS**













Included Accessory

--- Available Accessory