

Color Variants VG232220AU Black anodized control panel in aluminium Width 28 cm

Optional accessories VD200020 Black appliance cover anodized aluminium

Installation Accessories VV200010 Stainless steel connection strip for combination with other Vario appliances of the 200 series VV200020 Black connection strip for combination with other Vario appliances of the 200 series

VG232220AU

Vario gas cooktop 200 series Black anodized control panel in aluminium Width 28 cm

Can be combined with the cooktops of the Vario 200 series to a harmonic unity

Control panel for comfortable and secure operation Mechanical power level regulation for 9 power levels, with exact setting and reproduction of flame size Solid smooth-surface cast pan supports for easy and safe positioning of cookware

Cooking zones

1 high output burner with 10.8 Mj/h, suitable for pots up to max. σ 22 cm. 1 standard burner with 6.8 Mj/h, suitable for pots up to max. σ 20 cm.

Handling

Control knobs with illuminated ring. Integrated control panel. One-handed operation. Electric ignition.

Features

Cast pan support with continuous pot surface. Enamelled burner cover.

Safety

Thermoelectric safety pilot. Residual heat indication. Operation indicator.

Planning notes

Appliance can be snapped into the worktop from above. A minimum clearance of at least 150 mm from adjacent heat-sensitive furniture or contact surfaces must be observed or thermal insulation fitted. With a total connected load of more than 39.6 MJ/h local regulations concerning room ventilation, room size and combination of extraction or recirculation hoods must be observed. Minimum clearance between gas cooktop(s) with more than 39.6 MJ/h (11kW) and ventilation hood 70 cm. Appliance weight: approx. 8 kg.

Connection

Total connected load gas 17.6 MJ/h Total connected load electric 10.0 W. Connecting cable 1.7 m with plug. Natural gas 10 mbar Nozzles for liquid gas included

Characteristics

Product name/family Vario/Domino gas hob w control Built-in / Free-standing CONSTR_TYPE.Built-in Energy input Gas Total number of positions that can be used at the same time

Required niche size for installation (HxWxD) 106 x 268 x 492

Width of the product (mm) 288

Dimensions of the product (mm) 106 x 288 x 512 Dimensions of the packed product (HxWxD) (mm) 260 x 400 x 600 Net weight (kg) 8.029 Gross weight (kg) 9.0 Residual heat indicator Separate Location of control panel Hob front Basic surface material brushed stainless steel Color of surface Stainless steel Color of frame Stainless steel Approval certificates Australia Standards, Australia Standards Length electrical supply cord (cm) 170 EAN code 4242006280055

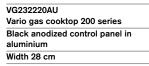
Consumption and connection features Electrical connection rating (W) 10 Gas connection rating (W) 4900 Current (A)

10 Voltage (V)

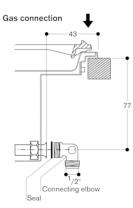
220-240 Frequency (Hz) 50; 60

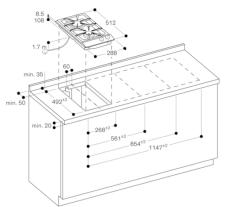
2019-07-19 Page 1





2019-07-19 Page 2





Minimum distance from the appliance cut-out to the side wall 150 mm.

