

VIVID SLIMLINE

WALL BATH OUTLET 180MM CURVED

PRODUCT CODE: FINISH: WELS:	VS776 CHR CHROME N/A
INFORMATION:	
MATERIAL:	BRASS
TEMPERATURE RATING:	MIN 1° - MAX 75°
PRESSURE RATING:	MIN 150 kPa - MAX 500 kPa

CONSUMER UNIT:

SIZE:	L 230MM × W 90MM × H 90MM
GROSS WEIGHT:	0.5 KG
BARCODE EAN-13:	9 320594 019 686

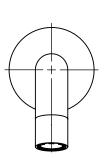


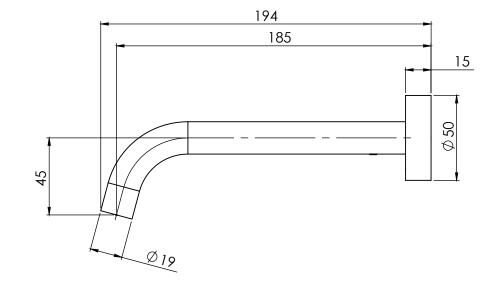


ALSO AVAILABLE IN:



FOR MORE INFORMATION VISIT www.phoenixtapware.com.au







While we aim to ensure the specifications shown are correct at time of printing Phoenix Tapware reserves the right to make modifications without prior notice. Always use the physical product measurements for mark-ups and roughing-in as the line drawing shown may differ from the actual product over time. All measurements are shown in millimetres. PLEASE CLICK HERE TO VIEW FULL WARRANTY

www.phoenixtapware.com.au 03 9780 4200



SPECIFICATIONS

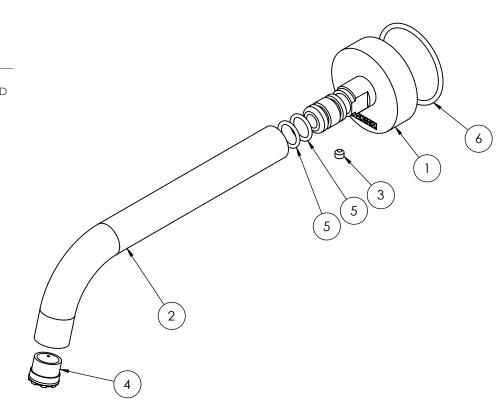
VIVID SLIMLINE WALL BATH OUTLET 180MM CURVED

PRODUCT CODE: FINISH: WELS: VS776 CHR CHROME N/A



PARTS LIST

- I. BACK PLATE / ADAPTER
- 2. WALL SPOUT 180MM CURVED
- 3. GRUB SCREW M5X4MM
- 4. AERATOR MAX FLOW
- 5. O-RING 12X2MM
- 6. O-RING 43X2.5MM



MAINTENANCE AND CARE:

- All surfaces should be cleaned with mild liquid detergent or soap and water.
- Do not use cream cleaners or citrus based cleaning products, as they are abrasive.
- Use of unsuitable cleaning agents may damage the surface. Any damage caused in this way will not be covered by warranty.

PACKAGING INCLUDES

- I × Wall bath outlet 180mm curved
- I x Aerator key
- I x Installation instructions
- I x Warranty card

PLEASE CLICK HERE TO VIEW FULL WARRANTY

While we aim to ensure the specifications shown are correct at time of printing Phoenix Tapware reserves the right to make modifications without prior notice. Always use the physical product measurements for mark-ups and roughing-in as the line drawing shown may differ from the actual product over time. All measurements are shown in millimetres.