

Serie | 8, Built-In Fully Automatic Coffee Machine, Black CTL836EC6











Optional accessories

TCZ7003: TCZ8001A: TCZ8001N: TCZ8002A: TCZ8002N: TCZ8004: TCZ8004A: TCZ8009N:

The built-in coffee center offers unparalleled variety with highest comfort.

- Intelligent Heater inside: The sensoFlow System guarantees maximum espresso indulgence every time, thanks to its ideal, constant brewing temperature
- OneTouch DoubleCup: Your choice of espresso or milk drinks with a click even two cups at once.
- AromaDouble Shot: Extra-strong coffee with less bitterness thanks to two grinding and brewing processes
- Home Connect: Home appliances with smart connectivity for an easier everyday life
- steam blast: A fully-automatic steam cleaning after every beverage takes complete care of the daily cleaning of the milk system

Technical Data

Built-in / Free-standing :Built-inFrothing nozzle :NoDisplay :NoWater protection system :noPortion sizes :All cupsDimensions :455 x 594 x 375

Dimensions of the packed product (HxWxD) (mm):

Required niche size for installation (HxWxD):

540 x 475 x 670 449 x 558 x 356

Hot water spout : No Standby function: Yes Pump pressure (bar): 19 Simultaneous preparation of 2 cups: Optional accessories : TCZ7003, TCZ8001A, TCZ8001N, TCZ8002A, TCZ8002N, TCZ8004, TCZ8004A, TCZ8009N Electrical connection rating (W) : 1600 Current (A): 10 Voltage (V): 220-240 Frequency (Hz): 50/60 Plug type: Gardy plug w/ earthing Built-in coffee machine Product group: Bosch Brand: Product name / Commercial code : CTL836EC6 Main colour of product : **Black** Typology: Fully automatic

: CE, Eurasian, G-Mark, Morocco, Ukraine, VDE Length electrical supply cord (cm): 170.0 Reccommended height for installation (mm): 449

Dimensions : 455 x 594 x 375

Dimensions of the packed product (HxWxD) (mm):

540 x 475 x 670

 :
 45

 Net weight (kg):
 20.423

 :
 50

 Gross weight (kg):
 22.9

 Capacity water container:
 2.4





Serie | 8, Built-In Fully Automatic Coffee Machine, Black CTL836EC6

The built-in coffee center offers unparalleled - One-touch coffee milk specialities with especially fine-pored variety with highest comfort.

Feature highlights

- Innovative SensoFlow heating system Fast first cup
- One-touch preparation: Ristretto, Espresso, Espresso macchiato, Coffee, Cappuccino, Latte macchiato, Caffé Latte at the touch of a button
- AromaDoubleShot: Extra-strong coffee with less bitterness thanks to two grinding and brewing processes
- Beverage temperature individually adjustable: 3 coffee temperature levels, Hot water: 4 grades
- Waterfilter inside Brita water filter: Reduces the lime content of water and filters substances affecting smell and taste

Convenience

- 4.1" TFT display with interactive menu
- MyCoffee: Save favourite beverages with individual names and adjustable mixing ratio of milk and espresso
- IndividualCupVolume: Cup sizes individually adjustable, to ensure your cup gets filled just as much as you would like it to (20-250 ml)
- Coffee outlet and milk frother height-adjustable: Up to 15 cm (max) high Latte Macchiato glasses fit underneath
- OneTouch DoubleCup: Prepare two cups simultaneously for all coffee and milk specialities
- Removable 2.4 litre water tank
- Early warning when bean container or water tank are close to
- Flexible milk solution: Decide for yourself if you prefer connecting the provided milk container or using any other container, e.g. a milk carton
- Short user manual always at hand inside appliance

Performance

- SilentCeram Drive: High-value ceramic grinding unit
- coffeeSensor System: The grinding unit automatically adjusts to bean variety
- milk froth thanks to an innovative milk frother
- In addition to beverages also available separately: milk foam, warm milk, hot water
- Reduced heating-up time: fastest first cup!
- Water pump with 19 bar pressure
- Separate chute for pre-ground coffee
- 15.000 cup warranty: Consistently high appliance quality from the first cup to the 15,000th (valid for non-commercial use within 24 months)
- AromaPressureSystem: Ideal contact pressure for optimal aroma extraction

Home Connect

- This appliance is HomeConnect Ready. The HomeConnect App is not yet launched in Australia. Once available, the Home Connect app allows you to access the appliance from anywhere - at home using WiFi, when away from home using the mobile phone network.
- Remote start: Select and configure beverages in the app, then remotely start the beverage preparation
- CoffeePlaylist: Enter multiple beverage wishes in the app at once, e.g. for visitors; the appliance will then prepare them one after another
- CoffeeWorld: 17 additional international coffee specialties are available in the app - from Australian Flat White to Vienna Melange to Colombian Cortado
- Coffee recipes: The app offers a variety of recipes involving coffee, which can be transferred to the appliance or a Home Connect capable oven - from Espresso Crème brûlée to saddle of venison with coffee crunches
- Coffee know-how: The app includes interesting knowledge around the topic coffee, e.g. bean varieties, harvesting methods or roasting techniques
- User manual: A digital user manual is ready to hand at all times in the app
- Customer service: In case of technical problems, the Bosch customer service is able to access the appliance virtually - if
- Security: Security is of top priority at Home Connect. The Home Connect app has been tested and certified by TÜV IT. And the encrypted data transfer via Home Connect protocol protects against unauthorised access.



Hygiene

- Removable brewing unit: Easy and hygienic cleaning under running water
- steam blast: Fully-automatic steam cleaning of the milk system after every beverage
- All milk nozzle parts are easily removable, separable, easy to clean and dishwasher-proof
- singlePortion Cleaning: Complete emptying of all pipes after each brewing process
- Automatic rinsing program when switched on or off
- Removable drip tray with container for coffee dregs
- Fully automatic descaling & cleaning program (combined Calc'n'Clean program available)
- Temperature adjustment

Extras

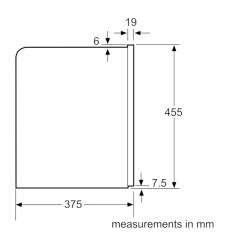
- Containers for water, milk and coffee beans are easily accessible but hidden behind a door, so the kitchen always looks clean
- Bean container with aroma protection lid (500 g volume)
- Illumination for keys and coffee outlet
- Grinding fineness adjustable (multi-level)
- Convenient quick rinsing function
- Child-proof lock: key lock preventing unintended brewing cycle
- Power 1700 W

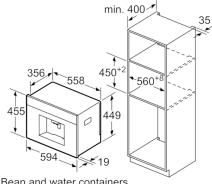
Accessories

- Insulated milk container with FreshLock lid (0.5 I volume)
- Included accessories: assembly screws, connection hose for milk frother, milk container (insulated), milk pipe, scoop, test strip, water filter cartridge
- Separately available accessories: cleaning tablets (TCZ8001), descaling tablets (TCZ8002), BRITA Intenza water filter (TCZ7003), care set for fully-automatic espresso makers (TCZ8004), insulated milk container (TCZ8009N)

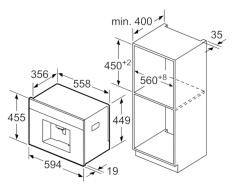


Serie | 8, Built-In Fully Automatic Coffee Machine, Black CTL836EC6

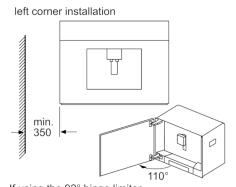




Bean and water containers are removed from the front.
Recommended installation height 95-145 cm. measurements in mm



Bean and water containers are removed from the front. Recommended installation height 95-145 cm. measurements in mm



If using the 92° hinge limiter (spare part no. 00636455), the minimum distance to the wall is only 100 mm. measurements in mm

