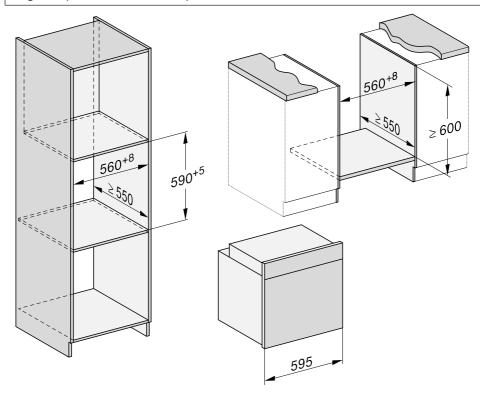
# Installation

## **Building-in dimensions**

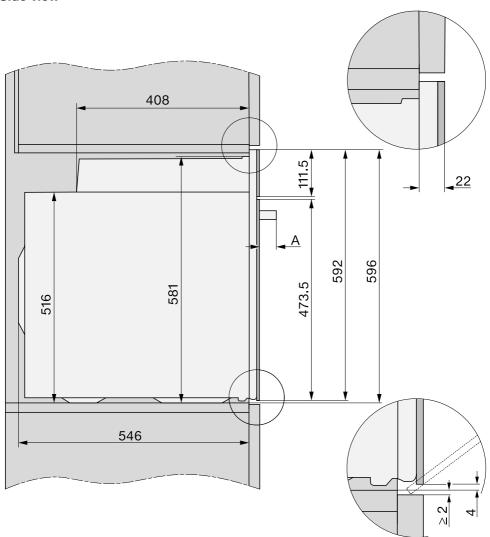
Dimensions are given in mm.

#### Installation in a tall or base unit

When building the oven into a base unit underneath a cooktop, please also observe the installation instructions for the cooktop as well as the building-in height required for the cooktop.



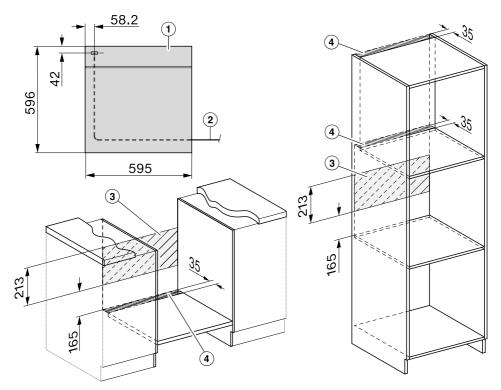
### Side view



**A** H 76xx: 47 mm

# Installation

#### **Connections and ventilation**



- 1 Front view
- 2 Mains connection cable, length = 1,500 mm
- 3 No connections permitted in this area
- 4 Ventilation cut-out, min. 150 cm<sup>2</sup>