

Serie | 8, Built-in oven, Black HBG675BB2A





Included accessories

1 x grill tray suit. pyrol. clean. 2 x combination grid 1 x universal pan

Optional accessories

HEZ327000 : Pizza stone

HEZ617000: Pizza pan, anthracite enamelled HEZ625071: Grill tray, anthracite enamelled HEZ631070: Baking tray, anthracite enamelled HEZ632070: Multipurpose pan, anthracite enamelled HEZ633001: Lid for professional pan, enamelled anth

HEZ636000: Glass pan

HEZ638270 : 2 level telescopic rails, full ext,pyro HEZ638370 : 3 level telescopic rails, full ext,pyro

HEZ634000 : Baking and roasting grid (standard)

The Series 8 built-in oven: impressive design and results for any kitchen.

- 4D HotAir: even heat distribution for perfect results on any level.
- AutoPilot 10: every dish is a perfect success thanks to the 10 pre-set automatic programs.
- Pyrolytic self-cleaning: no cleaning effort thanks to 3 stage self-cleaning. Including enamel trays and shelf racking.
- TFT display control: easy-to-use thanks to the control ring with clear text and touch symbols.

Technical Data

Color / Material Front : Black
Built-in / Free-standing : Built-in
Integrated Cleaning system : Pyrolytic
Required niche size for installation (HxWxD) :

585-595 x 560-568 x 550

Dimensions of the product (mm) : $595 \times 594 \times 548$

Dimensions of the packed product (HxWxD) (mm):

670 x 680 x 670

Control Panel Material: Glass
Door Material: Glass
Net weight (kg): 38.766
Usable volume of cavity (I): 71

Cooking method:

, 4D hot air, Bottom heat, Conventional heat, Defrost, Full width grill, Half width grill, Hot Air-Eco, Hot air grilling,

low temperature cooking, Pizza setting, pre-heating, warming First cavity material : Enamelled Temperature control : electronic Number of interior lights : 1 Approval certificates : CE, VDE

Energy consumption per cycle conventional (2010/30/EC) :

Energy consumption per cycle forced air convection (2010/30/

EC): 0.69
Energy efficiency index (2010/30/EC): 81.2
Electrical connection rating (W): 3600
Current (A): 16
Voltage (V): 220-240
Frequency (Hz): 50; 60
Plug type: no plug



0.87



Serie | 8, Built-in oven, Black HBG675BB2A

The Series 8 built-in oven: impressive design and results for any kitchen.

Heating Functions

- Oven with 13 heating methods:

4D HotAir

4D HotAir Eco

Top/bottom heating

Top/bottom heating Eco

Hot air grilling

Full width grill

Half width grill

Pizza setting

Bottom heating

Slow cooking

Defrost

Preheat ovenware

Keep warm

- Rapid heating-up
- Temperature range 30 °C 300 °C

Sensor Technology & Automatic Programs

- Number of automatic programmes: 10 PC

Design

- TFT Touch Symbol Display
- Bosch Control Ring
- Drop down door, Oven door with SoftClose, SoftOpen
- Halogen lighting
- Cavity volume: 71 net usable litres
- Anthracite enamel cavity with 5 shelf positions

Cleaning

- 3 Stage pyrolytic cleaning
- Pyrolitic proof trayholder and baking tray
- Full glass inner door

Convenience

- Automatic temperature proposal Residual heat indicator Actual temperature display Sabbath mode
- Electronic clock/timer with end time programming
- Bar handle
- Info button

Safety and Environment

- Quadruple glazed CoolTouch door
- Maximum door temperature 30° C
- Electronic door lock
 Child lock function
 Automatic safety switch off function
 Residual heat indicator
 start button
 door contact switch
- Cooling fan

2 year warranty

Accessories

- 1 x grill tray, suit. pyrol. clean., 2 x combination grid, 1 x universal pan

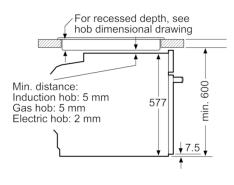
Technical Info

- Appliance dimensions (HxWxD): 595 mm x 594 mm x 548 mm
- Installation dimensions (HxWxD): 585 mm 595 mm x 560 mm 568 mm x 550 mm
- Length of mains cable: 120 cm
- Nominal voltage: 220 240 V
- Total connected load electric: 3.6 KW
- Please reference the built-in dimensions provided in the installation drawing

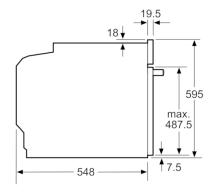


Serie | 8, Built-in oven, Black HBG675BB2A

Installation with a hob.



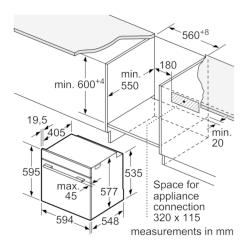
measurements in mm

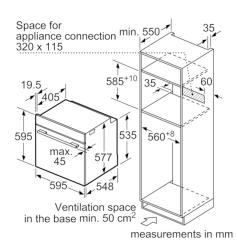


measurements in mm

If the appliance will be installed underneath a hob, the following worktop thicknesses (including substructure if necessary) must be taken into account.

Hob type	min. worktop thickness	
	fitted	flush
Induction hob	37 mm	38 mm
Full surface Induction hob	47 mm	48 mm
Gas hob	30 mm	38 mm
Electric hob	27 mm	30 mm





3/3